






BUILT-INS 2022



# EVONIC FIRES GOING GREEN

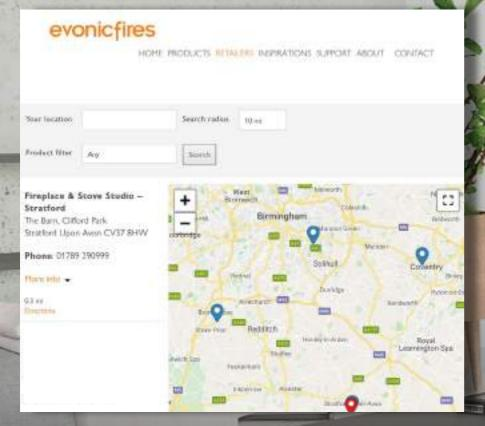
## EXCELLENCE MADE IN BRITAIN

At Evonic Fires we firmly believe in manufacturing quality electric fires in the most ethical way possible. Once installed into your home, you can be rest assured in the knowledge that your Evonic fire is being powered by one of the most sustainable and cost-effective energy sources available; electric, and the packaging for our fires is constructed using cardboard that is 100% recyclable, resulting in a robust and eco-friendly carton to ensure maximum protection.

At Evonic Fires, we pride ourselves on building award-winning electric fires to the highest possible standards. Using components sourced from leading UK suppliers and assembled entirely at our factory premises in Stratford-Upon-Avon, Evonic Fires strive to achieve excellence with every fire we despatch. If you have any queries once your order arrives, our dedicated sales and service teams are available for any aftercare assistance you may require.



# NATIONWIDE RETAILER NETWORK



With our extensive network of dedicated retailers, it has never been easier to find the Evonic fire you are looking for. Our website features a detailed search engine to locate your nearest Evonic Fires stockist, and you can even narrow the search down to find particular ranges or models using our product filter tool.

www.evonicfires.co.uk/maptest/

evonicfires

8 - Retailer network

#### EXEMPLARY

## CUSTOMER SERVICE

Our dedicated team work tirelessly to ensure we offer the highest calibre of customer service. The Evonic Fires sales department are always on hand to answer any queries you may have regarding our products before or after you make a purchase, and our knowledgeable service department will always have time to discuss any problems over the phone to ensure you are getting the best performance from your Evonic fire.





Alongside developing and manufacturing market leading fireplaces, the Evonic Fires team have been working hard to gain ISO certification throughout 2021. ISO stands for 'International Organisation for Standardisation', and gaining this certification means we have proven our services and processes to be world-class in their quality, safety, and efficiency. When purchasing an Evonic fire, customers can be confident in receiving a product built to the highest standard.

10 - Customer service

# MEDIA WALL INSPIRATION



The most popular way to incorporate an Evonic Fires built-in fireplace into your home is by building a media wall. As well as this being a relatively cost-effective method of installing your fireplace, the ability to completely customise your media unit adds much more scope to your installation and transforms it into a design feature in its own right. One of the key design points you will want to consider when planning your media wall installation is how you want your fireplace configured. Most of our built-in models come with conversion panels, meaning you have the choice of either 1-sided (**GF**), 2-sided (**GF2**) or 3-sided (**GF3**) installation.



12 - Inspiration

# CORRECT TV SIZING

MODEL	RECOMMENDED SIZE			
Asta	Up to 75''			
Lita	Up to 65''			
Exor	Up to 55''			
Karlstad/E2400	Up to 95''			
Avesta/E1800	Up to 75''			
Linnea/E1500	Up to 65''			
Motala/E1250	Up to 55''			
Kiruna/E1030	Up to 43''			
E1000	Up to 43''			

Choosing the correct size TV is another vital aspect to consider when constructing your media wall. Ideally, you want the television to be slightly narrower than the width of the fire in order for your wall not to look top-heavy. Above, we have a suggested size guide to help you choose the perfect size to compliment your fire.

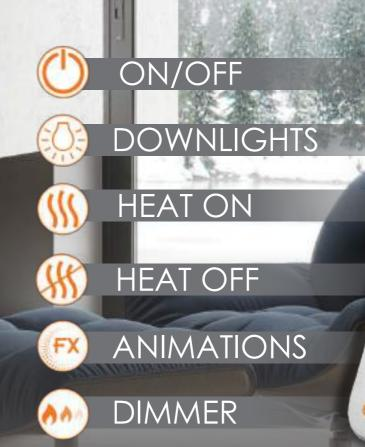


Feature lighting has now become an essential factor in the design of a living space, with many consumers choosing to integrate lighting into their media wall to accent their fireplace, television, or simply add an extra light source to a room. Try adding the new app controlled, Evonic e-Iluminate smart lighting for that extra wow factor.

14 - TV sizing and e-lluminate

### REMOTE CONTROL

The new Evonic Fires remote handset comes as standard with all built-in models\*. This simple hand-held control will allow customers to easily access their fireplaces main features, without having to manually pair the fire with their home Wi-Fi to a mobile device. Users can turn their fire **ON** or **OFF**, change animation (e-smart products only), dim their lighting effect, or turn their overbed illumination **ON** or **OFF**. Customers can also turn the heat feature **ON** to give their living space a steady boost of warmth.



\*Available February 2022

evonicfires

# BRITISH WOODLAND REAL LOG SET

Our stunning British Woodland real log set is sourced from local suppliers, and hand finished at our premises in Stratford-upon-Avon. The new British Woodland real log set comes as standard with our Asta, Lita and Exor models. This impressive real log display is now also being offered as an option on all e-smart fires.

18 - British Woodland Logs

#### E-SMART







- Brightness adjustment
- Speed adjustment
- Turn your feature lighting on or off
- Drop-down animation selection
- Target room temperature display
- Adjustable temperature gauge
- Additional animations available
- Optional mood-lighting kit
- Remote control included



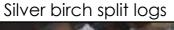






Woodland split logs







British Woodland real log set



#### FEATURES

#### BESPOKE FUEL BED AND LOG SET





Each Evonic Fires model comes complete with a bespoke fuel bed and log set, chosen specifically by our design team to enhance the aesthetic of your fire.

#### **SCHOTT®** GLASS

**SCHOTT®** is a market leader in glass production, and their products encompass optical interference properties resulting in a high-grade finish. **SCHOTT Conturan Magic®** allows up to a 90% reduction in surface reflections, leaving customers with a flawless, uninterrupted view of their flame effect and fuel bed. This is available on all models where **SCHOTT Conturan Magic®** is shown.




**Please note**: Evonic Fires prides itself on constant development and innovation. We therefore reserve the right to alter the specification of any Evonic product without formal notice. The images in this brochure are produced using photography and CGI. Although the utmost care has been taken to accurately portray our products, we always advise a viewing in person at an approved Evonic Fires retailer's showroom.

### VARIETY OF

# FLAME DESIGN COLOURS

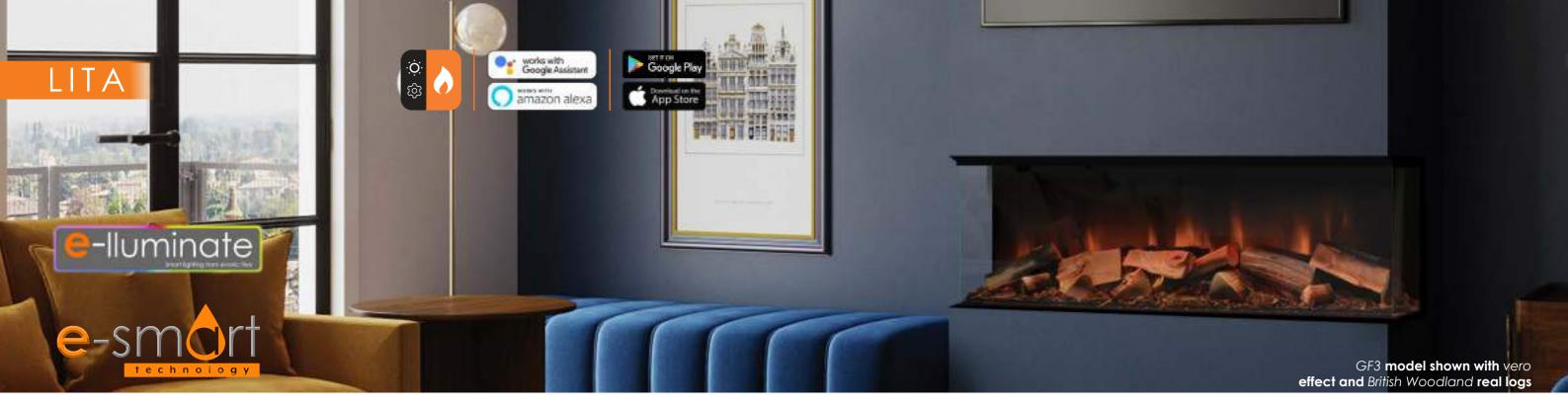






- 1750mm flame effect
- 1500W heat output
- SCHOTT CONTURAN MAGIC®
   anti-reflective front glass
- Remote included
- British woodland real logs
- Organic husk fuel bed decoration

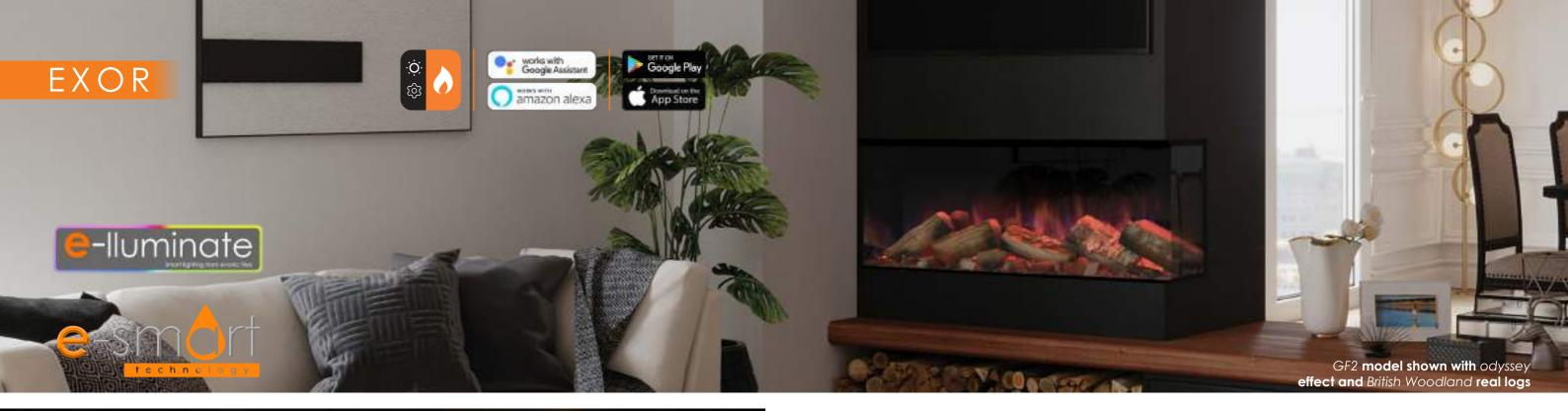
- e-smart cloud app controlled
- Independent over-bed illumination
- Independent fuel bed settings
- Two or three sided conversion panels included
- 300mm in depth
- Glass size W 1752mm H 455mm





- 1500mm flame effect
- 1500W heat output
- SCHOTT CONTURAN MAGIC®
   anti-reflective front glass
- Remote included
- British woodland real logs
- Organic husk fuel bed decoration


- e-smart cloud app controlled
- Independent over-bed illumination
- Independent fuel bed settings
- Two or three sided conversion panels included
- 300mm in depth
- Glass size **W** 1503mm **H** 455mm





- 1250mm flame effect
- 1500W heat output
- SCHOTT CONTURAN MAGIC®
   anti-reflective front glass
- Remote included
- British woodland real logs
- Organic husk fuel bed decoration

- e-smart cloud app controlled
- Independent over-bed illumination
- Independent fuel bed settings
- Two or three sided conversion panels included
- 300mm in depth
- Glass size **W** 1255mm **H** 460mm









- 2400mm flame effect
- 1500W heat output
- SCHOTT CONTURAN MAGIC®
  anti-reflective front glass
- Remote included
- Choice of woodland split, silver birch split, or British Woodland real logs

- e-smart cloud app controlled
- Independent over-bed illumination
- Independent fuel bed settings
- Two or three sided conversion panels included
- 300mm in depth
- Glass size **W** 2402mm **H** 430mm



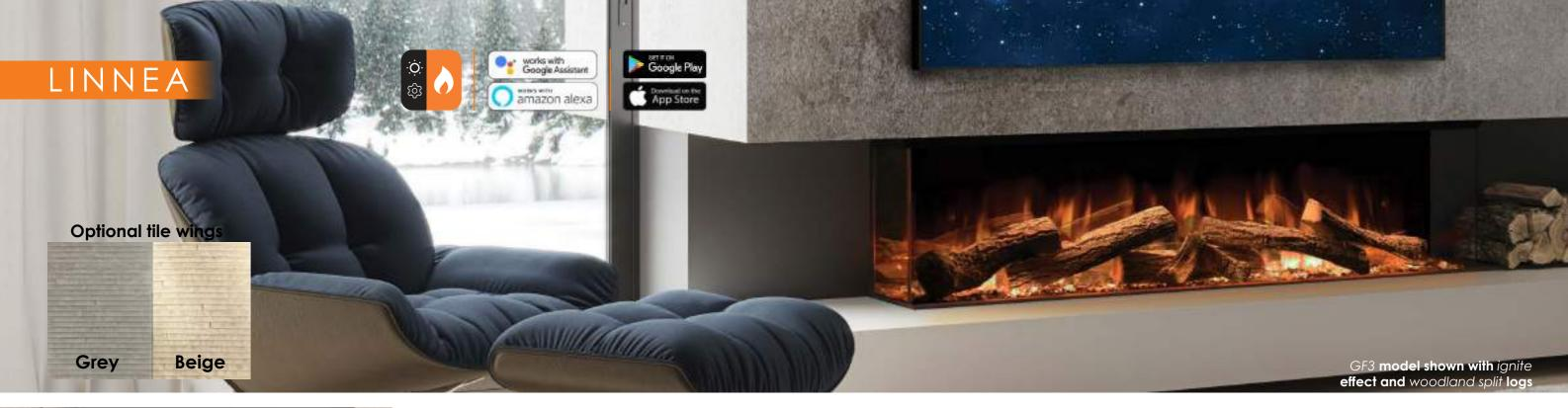






- 1750mm flame effect
- 1500W heat output
- SCHOTT CONTURAN MAGIC®
   anti-reflective front glass
- Remote included
- Choice of woodland split, silver birch split, or British Woodland real logs

- e-smart cloud app controlled
- Independent over-bed illumination
- Independent fuel bed settings
- Two or three sided conversion panels included
- 300mm in depth
- Glass size **W** 1753mm **H** 410mm



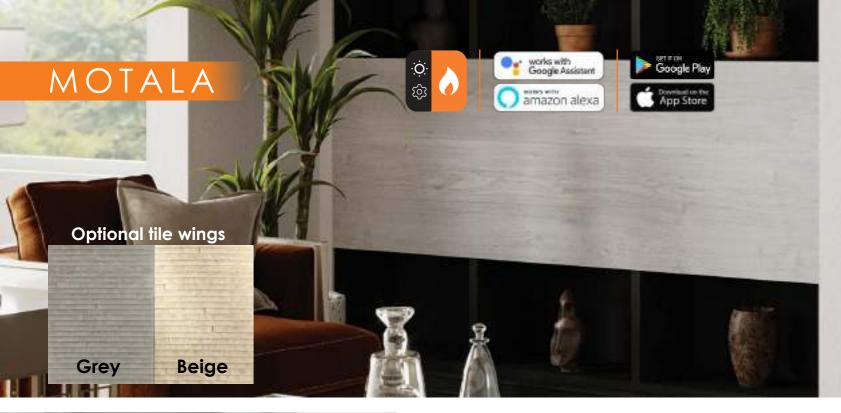






- 1500mm flame effect
- 1500W heat output
- SCHOTT CONTURAN MAGIC®
   anti-reflective front glass
- Remote included
- Choice of woodland split, silver birch split, or British Woodland real logs

- e-smart cloud app controlled
- Independent over-bed illumination
- Independent fuel bed settings
- Two or three sided conversion panels included
- 300mm in depth
- Glass size W 1506mm H 353mm





GF model shown with ignite effect and silver birch split logs

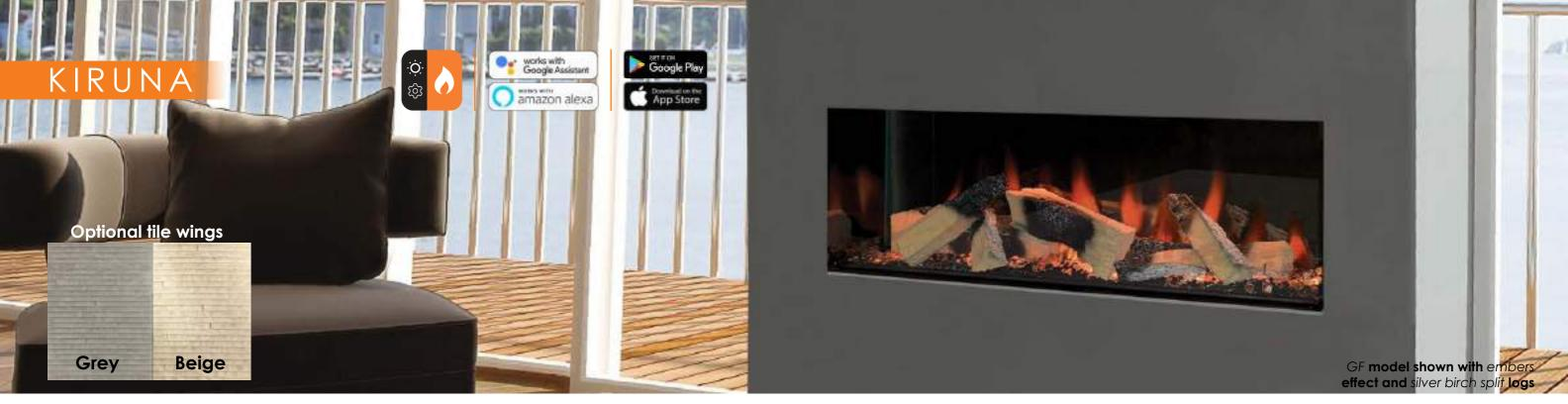






- 1250mm flame effect
- 1500W heat output
- SCHOTT CONTURAN MAGIC® anti-reflective front glass
- Remote included
- Choice of woodland split, silver birch split, or British Woodland real logs

- e-smart cloud app controlled
- Independent over-bed illumination
- Independent fuel bed settings
- Two or three sided conversion panels included
- 300mm in depth
- Glass size W 1250mm H 328mm









- 1000mm flame effect
- 1500W heat output
- SCHOTT CONTURAN MAGIC® anti-reflective front glass
- Remote included
- Choice of woodland split, silver birch split, or British Woodland real logs

- e-smart cloud app controlled
- Independent over-bed illumination
- Independent fuel bed settings
- Two or three sided conversion panels included
- 300mm in depth
- Glass size **W** 1003mm **H** 357mm



Shown with silver birch logs








- 800mm flame effect
- Two sided tunnel fire
- 1500W heat output Dual heaters
- Woodland or silver birch logs
- SCHOTT CONTURAN MAGIC®
   anti-reflective front glass

- Remote included
- e-smart cloud app controlled
- Independent over-bed illumination
- Independent fuel bed settings
- 500mm in depth
- Glass size **W** 803mm **H** 1003mm










- 1000mm flame effect
- Two sided tunnel fire
- 1500W heat output Dual heaters
- Woodland or silver birch logs
- SCHOTT CONTURAN MAGIC®

  anti-reflective front glass

- Remote included
- e-smart cloud app controlled
- Independent over-bed illumination
- Independent fuel bed settings
- 500mm in depth
- Glass size **W** 1004mm **H** 354mm









- **800**mm flame effect
- 1500W heat output
- SCHOTT CONTURAN MAGIC®
   anti-reflective front glass
- Remote included
- Choice of woodland split, silver birch split, or British Woodland real logs

- e-smart cloud app controlled
- Independent over-bed illumination
- Independent fuel bed settings
- Two or three sided conversion panels included
- 300mm in depth
- Glass size **W** 805mm **H** 590mm



- 650mm flame effect
- 1500W heat output
- SCHOTT CLEAR FLOAT® front glass
- 180mm in depth
- Remote included

- Woodland or silver birch logs
- e-smart cloud app controlled
- Independent over-bed illumination
- Independent fuel bed settings
- Glass size **W** 654mm **H** 682mm

- 750mm flame effect
- 1500W heat output
- SCHOTT CLEAR FLOAT® front glass
- 180mm in depth
- Remote included

- Woodland or silver birch logs
- e-smart cloud app controlled
- Independent over-bed illumination
- Independent fuel bed settings
- Glass size **W** 754mm **H** 752mm

#### E-SERIES







- Fully remote controlled
- Brightness adjustment
- Overbed ON/OFF switch
- Turn your heat ON/OFF
- Dual animation selection
- Optional mood-lighting kit
- App control also available

# evôflame®







Woodland logs







### FEATURES

#### BESPOKE FUEL BED AND LOG SET





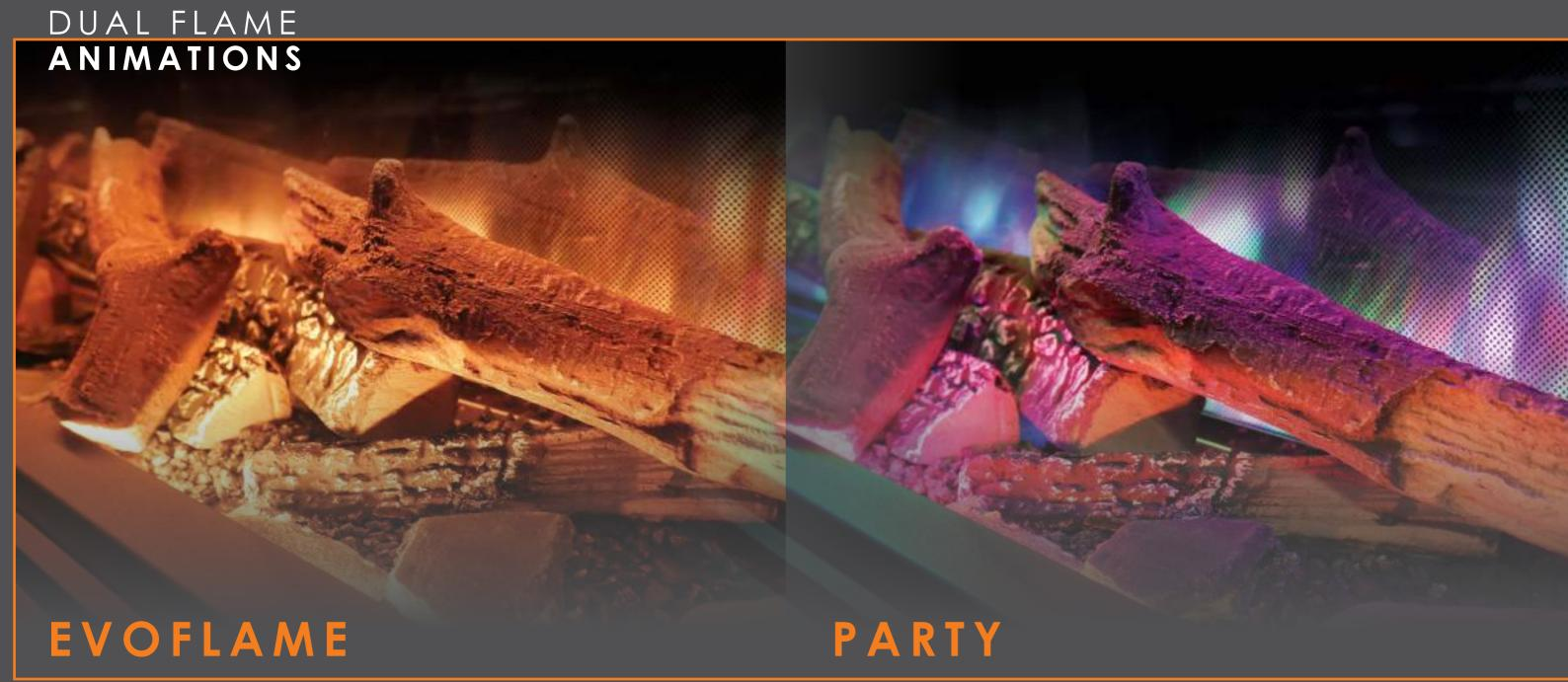
Each Evonic Fires model comes complete with a bespoke fuel bed and log set, chosen specifically by our design team to enhance the aesthetic of your fire.


#### **EVONIC HIGH-DEFINITION GLASS**

We have developed a hybrid glass option, which encompasses low iron properties. This type of high-definition glass is made from silica with very low levels of iron, which eliminates the greenish-blue tint seen in most standard glass production. This is available on all models where **Evonic High Definition** is shown.



**Please note**: Evonic Fires prides itself on constant development and innovation. We therefore reserve the right to alter the specification of any Evonic product without formal notice. The images in this brochure are produced using photography and CGI. Although the utmost care has been taken to accurately portray our products, we always advise a viewing in person at an approved Evonic Fires retailer's showroom.












- 2400mm flame effect
- 750/1500W heat output
- Evonic High Definition glass
- Dual animation
- Remote controlled
- Woodland or silver birch logs
- App control also available

- evoflame® effect
- Two or three sided conversion panels included
- Fuel bed illumination
- Authentic flicker effect
- 300mm in depth
- Glass size **W** 2402mm **H** 430mm









- 1750mm flame effect
- 750/1500W heat output
- Evonic High Definition glass
- Dual animation
- Remote controlled
- Woodland or silver birch logs
- App control also available

- evoflame® effect
- Two or three sided conversion panels included
- Fuel bed illumination
- Authentic flicker effect
- 300mm in depth
- Glass size **W** 1753mm **H** 410mm










- 1500mm flame effect
- 750/1500W heat output
- Evonic **High Definition** glass
- Dual animation
- Remote controlled
- Woodland or silver birch logs
- App control also available

- evoflame® effect
- Two or three sided conversion panels included
- Fuel bed illumination
- Authentic flicker effect
- 300mm in depth
- Glass size **W** 1506mm **H** 353mm










- 1250mm flame effect
- 750/1500W heat output
- Evonic **High Definition** glass
- Dual animation
- Remote controlled
- Woodland or silver birch logs
- App control also available

- evoflame® effect
- Two or three sided conversion panels included
- Fuel bed illumination
- Authentic flicker effect
- 300mm in depth
- Glass size **W** 1250mm **H** 328mm



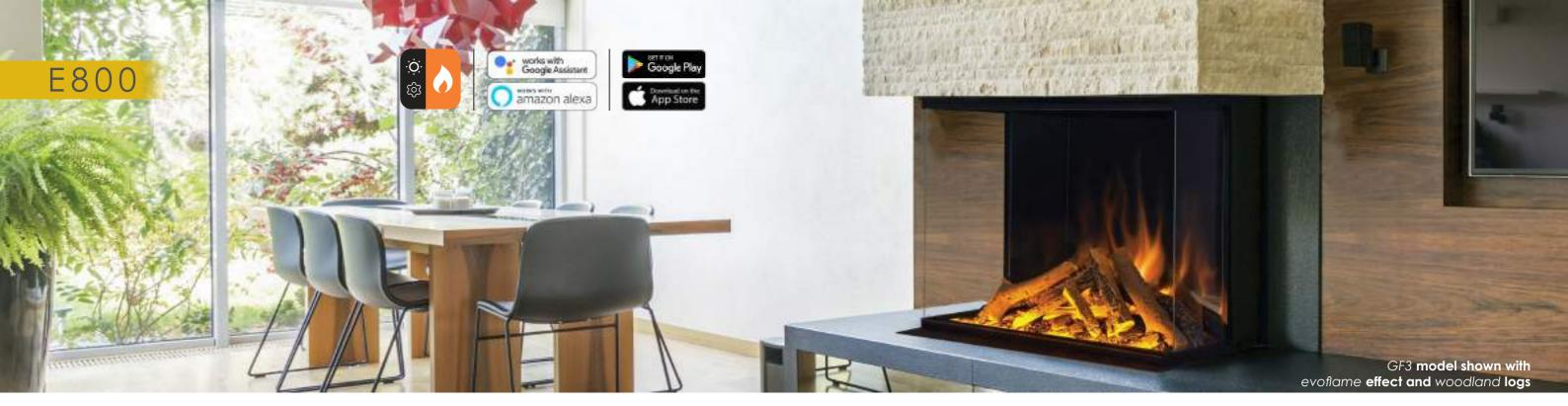






- 1000mm flame effect
- 750/1500W heat output
- Evonic High Definition glass
- Dual animation
- Remote controlled
- Woodland or silver birch logs
- App control also available

- evoflame® effect
- Two or three sided conversion panels included
- Fuel bed illumination
- Authentic flicker effect
- 300mm in depth
- Glass size **W** 1003mm **H** 357mm









- 800mm flame effect
- 750/1500W heat output
- Evonic High Definition glass
- Dual animation
- Remote controlled
- Woodland or silver birch logs
- App control also available

- evoflame® effect
- Two or three sided conversion panels included
- Fuel bed illumination
- Authentic flicker effect
- 300mm in depth
- Glass size **W** 805mm **H** 590mm









- 490mm flame effect
- 750/1500W heat output
- Evonic **High Definition** glass
- Dual animation
- Remote controlled
- Woodland or silver birch logs
- App control also available

- evoflame® effect
- Two or three sided conversion panels included
- Fuel bed illumination
- Authentic flicker effect
- **300**mm in depth
- Glass size **W** 492mm **H** 399mm

# 180 S L S

The **180 SL** range is the latest addition to our built-in family. With a depth of 180mm, these slimline, built-in style fires allow for easy installation whilst saving floor space once fitted. Featuring dual animation control, amber and clear crystal decoration and a bespoke log set, the **180 SL** range is perfect for more compact spaces.

#### 180 **SL**







- Fully remote controlled
- Brightness adjustment
- Overbed ON/OFF switch
- Turn your heat ON/OFF
- Dual animation selection
- Optional mood-lighting kit
- App control also available









Woodland logs



Silver birch logs



e-lluminate lighting kit



### FEATURES

#### BESPOKE FUEL BED AND LOG SET






Each Evonic Fires model comes complete with a bespoke fuel bed and log set, chosen specifically by our design team to enhance the aesthetic of your fire.

#### **SCHOTT®** GLASS

**SCHOTT**® is a market leader in glass production, and their products encompass optical interference properties resulting in a high-grade finish. **SCHOTT Clear Float®** glass is produced using the float process, leading to glass that has perfectly flat and parallel surfaces. This is available on all models where **SCHOTT Clear Float®** is shown.




**Please note**: Evonic Fires prides itself on constant development and innovation. We therefore reserve the right to alter the specification of any Evonic product without formal notice. The images in this brochure are produced using photography and CGI. Although the utmost care has been taken to accurately portray our products, we always advise a viewing in person at an approved Evonic Fires retailer's showroom.





- 1500mm flame effect
- 750/1500W heat output
- SCHOTT CLEAR FLOAT® front glass
- Dual animation
- Remote controlled
- Woodland or silver birch logs


- App control also available
- Two or three sided conversion panels included
- Fuel bed illumination
- 180mm in depth
- Glass size **W** 1506mm **H** 353mm





- 1250mm flame effect
- 750/1500W heat output
- SCHOTT CLEAR FLOAT® front glass
- Dual animation
- Remote controlled
- Woodland or silver birch logs


- App control also available
- Two or three sided conversion panels included
- Fuel bed illumination
- 180mm in depth
- Glass size **W** 1250mm **H** 328mm





- 1000mm flame effect
- 750/1500W heat output
- SCHOTT CLEAR FLOAT® front glass
- Dual animation
- Remote controlled
- Woodland or silver birch logs


- App control also available
- Two or three sided conversion panels included
- Fuel bed illumination
- 180mm in depth
- Glass size **W** 1002mm **H** 277mm





- 640mm flame effect
- 750/1500W heat output
- SCHOTT CLEAR FLOAT® front glass
- Dual animation
- Remote controlled
- Woodland or silver birch logs

- App control also available
- Two or three sided conversion panels included
- Fuel bed illumination
- 180mm in depth
- Glass size **W** 641mm **H** 285mm




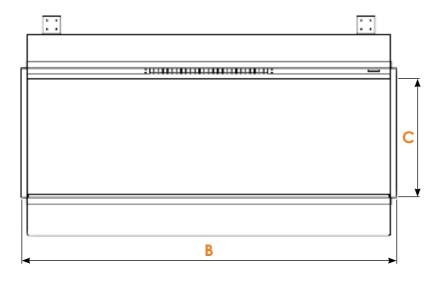


- 630mm flame effect
- 750/1500W heat output
- SCHOTT CLEAR FLOAT® front glass
- Dual animation
- Remote controlled
- Woodland or silver birch logs

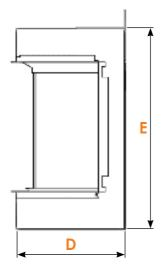
- App control also available
- Two or three sided conversion panels included
- Fuel bed illumination
- 180mm in depth
- Glass size **W** 638mm **H** 458mm

## SPECIFICATION





- A Width excl. plaster kit
- B Width incl. plaster kit
- C Opening height
- D Depth excl. plaster kit
- E Height
- F Width incl. tile wings (Not shown)
- G Height incl. tile wings (Not shown)



For detailed specification drawings please scan the QR code



MODEL	Α	В	С	D	Е	F	G
Asta	1752mm	1784mm	455mm	300mm	658mm	N/A	N/A
Lita	1503mm	1535mm	455mm	300mm	659mm	N/A	N/A
Exor	1255mm	1285mm	460mm	300mm	659mm	N/A	N/A
Karlstad	2402mm	2438mm	430mm	300mm	631mm	N/A	N/A
Avesta	1753mm	1785mm	410mm	300mm	611mm	N/A	N/A
Linnea	1506mm	1536mm	353mm	300mm	555mm	1914mm	555mm
Motala	1254mm	1284mm	328mm	300mm	556mm	1668mm	556mm
Kiruna	1004mm	1035mm	357mm	300mm	555mm	1418mm	570mm
Stora DS	803mm	863mm	1003mm	500mm	1208mm	N/A	N/A
Lindstrom DS	1010mm	1056mm	354mm	500mm	558mm	N/A	N/A
Tyrell	805mm	853mm	590mm	300mm	791mm	1188mm	N/A
Skara	654mm	702mm	682mm	180mm	897mm	N/A	N/A
Malmo	754mm	802mm	752mm	180mm	967mm	N/A	N/A
E2400	2402mm	2438mm	430mm	300mm	631mm	N/A	N/A
E1800	1753mm	1785mm	410mm	300mm	611mm	N/A	N/A
E1500	1506mm	1536mm	353mm	300mm	555mm	N/A	N/A
E1250	1254mm	1284mm	328mm	300mm	556mm	N/A	N/A
E1030	1004mm	1035mm	357mm	300mm	555mm	N/A	N/A
E800	805mm	853mm	590mm	300mm	791mm	N/A	N/A
E500	492mm	540mm	399mm	300mm	609mm	N/A	N/A
Novaro	1505mm	1534mm	356mm	180mm	573mm	N/A	N/A
Elore	1253mm	1284mm	355mm	180mm	566mm	N/A	N/A
Alente	1002mm	1034mm	277mm	180mm	492mm	N/A	N/A
Romina	643mm	685mm	278mm	180mm	494mm	N/A	N/A
Attora	640mm	688mm	460mm	180mm	675mm	N/A	N/A





### 20**22** brochures

2022 will see Evonic Fires introduce a host of fantastic new products, which can be viewed in our new e-Ilusian, suites, and Insets & stoves brochures.

81

80 - Specification

# evonicfires

1 Evonic House, Clifford Park, Clifford Lane, Stratford-upon-Avon, Warwickshire, CV37 8HW TEL: 01789 263868 | FAX: 01789 293080 www.evonicfires.co.uk sales@evonicfires.co.uk











